

# Al Faleh Educational Holding Co. (FALH)

- > Net profit decreased by 1.5% YoY to QR1.07mn (-62.6% QoQ) in 3Q2024 primarily due to higher general and administrative expenses. For 9M2024, net profit increased by 8.7% YoY to QR5.84mn.
- > Revenue rose by 6.7% YoY to QR25mn (flat QoQ) in 3Q2024 while for 9M2023, it was down 6.1% YoY to QR80mn.
- > Gross profit increased by 29.7% YoY to QR18mn (-16.9% QoQ) and margin rose to 71.0% (+12.6ppts YoY; -14.5ppts QoQ) in 3Q2024. For 9M2024, gross profit declined 2.6% to QR55mn.
- > Operating profit was up by 5.4% YoY (-44.5% QoQ) to QR1.95mn in 3Q2024 while the corresponding margin fell to 7.8% (-0.1ppts YoY, -6.3ppts QoQ). For 9M2024, operating profit increased 5.2% YoY to QR8.22mn.
- > For 3Q2024, EPS came at QR0.0045 vs. QR0.0045 in 3Q2023 while for 9M2024, EPS was 0.0243 vs 0.0224 in 9M2023.

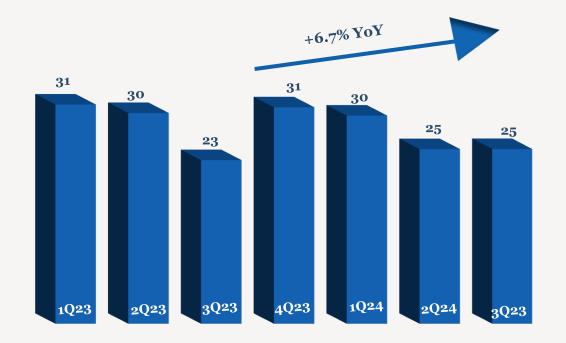
- > As of 13th June 2024, the stock has decreased 18.5% YTD, underperforming the QSE index, which was down by 10.7% YTD.
- > The stock is currently trading at a TTM P/E multiple of 13.8x.

### 3Q/9M 2024 Earnings Performance

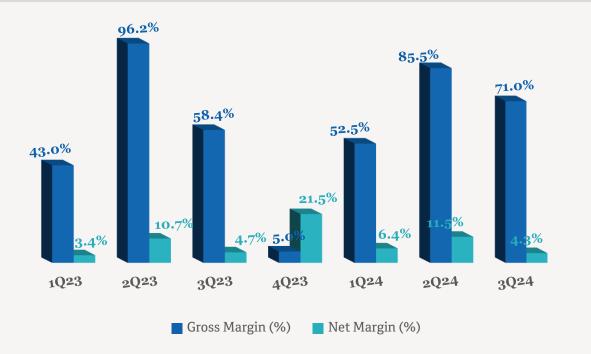
	3Q2024	3Q2023	YoY	2Q2024	QoQ	9M2024	9M2023	YoY
Revenue	25	23	6.7%	25	0.0%	80	85	-6.1%
Gross Profit	18	14	29.7%	21	-16.9%	55	56	-2.6%
Gross Margin %	71.0%	58.4%		85.5%		68.6%	66.1%	
Operating Profit	1.95	1.85	5.4%	3.51	-44.5%	8.22	7.82	5.2%
Operating Margin %	7.8%	7.9%		14.1%		10.3%	9.2%	
Net Profit to Equity	1.07	1.09	-1.5%	3	-62.6%	5.84	5.37	8.7%
Net Margin %	4.3%	4.7%		11.5%		7.3%	6.3%	
EPS (QR)	0.0045	0.0045	-1.5%	0.0119	-62.6%	0.0243	0.0224	8.7%

Note: Values are expressed in QR'mn unless explicitly stated

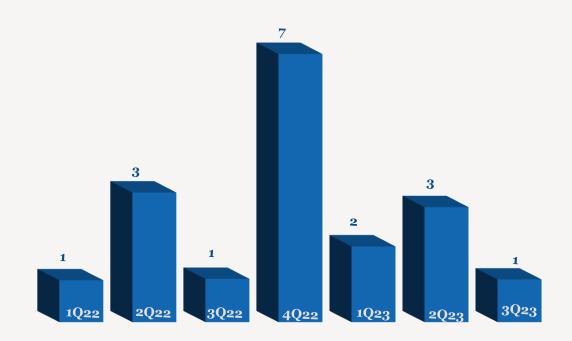
## Quarterly Sales Trend (QRmn)



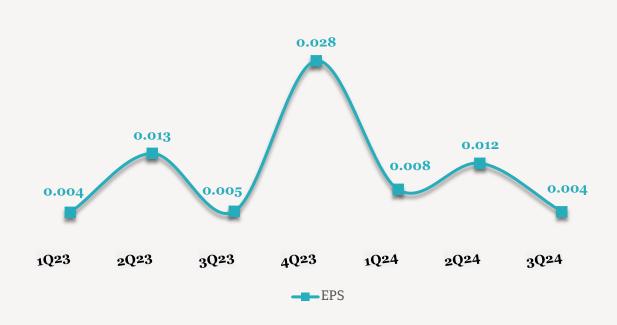
## Quarterly Margin Trend



## Quarterly Earnings Trend (QRmn)



## EPS (QR) Trend



## Earnings Flash Note

## **Contacts**

QNB Financial Services Co. W.L.L. Contact Center: (+974)4476 6666 info@qnbfs.com.qa Doha, Qatar

Saugata Sarkar, CFA, CAIA Head of Research saugata.sarkar@qnbfs.com.qa

Shahan Keushgerian
Senior Research Analyst
<a href="mailto:shahan.keushgerian@qnbfs.com.qa">shahan.keushgerian@qnbfs.com.qa</a>

Phibion Makuwerere, CFA
Senior Research Analyst
<a href="mailto:phibion.makuwerere@qnbfs.com.qa">phibion.makuwerere@qnbfs.com.qa</a>

Roy Thomas Senior Research Analyst roy.thomas@qnbfs.com.qa

Dana Saif Al Sowaidi Research Analyst dana.alsowaidi@qnbfs.com.qa

Disclaimer and Copyright Notice: This publication has been prepared by QNB Financial Services Co. W.L.L. ("QNBFS") a wholly-owned subsidiary of Qatar National Bank (Q.P.S.C.). QNBFS is regulated by the Qatar Financial Markets Authority and the Qatar Exchange. Qatar National Bank (Q.P.S.C.) is regulated by the Qatar Central Bank. This publication expresses the views and opinions of QNBFS at a given time only. It is not an offer, promotion or recommendation to buy or sell securities or other investments, nor is it intended to constitute legal, tax, accounting, or financial advice. QNBFS accepts no liability whatsoever for any direct or indirect losses arising from use of this report. Any investment decision should depend on the individual circumstances of the investor and be based on specifically engaged investment advice. We therefore strongly advise potential investors to seek independent professional advice before making any investment decision. Although the information in this report has been obtained from sources that QNBFS believes to be reliable, we have not independently verified such information and it may not be accurate or complete. QNBFS does not make any representations or warranties as to the accuracy and completeness of the information it may contain, and declines any liability in that respect. For reports dealing with Technical Analysis, expressed opinions and/or recommendations may be different or contrary to the opinions/recommendations of QNBFS Fundamental Research as a result of depending solely on the historical technical data (price and volume). QNBFS reserves the right to amend the views and opinions expressed in this publication at any time. It may also express viewpoints or make investment decisions that differ significantly from, or even contradict, the views and opinions included in this report. This report may not be reproduced in whole or in part without permission from QNBFS.