

Earnings Flash Note Inma Holding 4Q 2023 / FY 2023

Tom rates

Inma Holding (IHGS)

ICIAL SERVICES

- > Net profit increased by 9.5x to QR4.2mn (+57.1% QoQ) in 4Q2023 primarily driven by higher brokerage and commissions income. However, other loss of QR1.4mn compared to other income of QR3.3mn in 4Q2022 limited the gains. For FY2023, net profit rose by 4.9% YoY to QR10.3mn.
- > Brokerage and commission income grew by 330.3% YoY to QR12.4mn (+185.6% QoQ) in 4Q2023. For FY2023, brokerage and commission Income decreased by 6.5% to QR22.7mn.
- > Gross profit jumped by 512.8% YoY to QR11.8mn (+297.3% QoQ) while the corresponding margins improved by 28.3ppts YoY (+26.8ppts QoQ) to 95.1% in 4Q2023. For FY2023, gross profit was up 22.8% to QR18.7mn.
- > Operating profit of QR4.8mn was up by 345.6% YoY (+47.1% QoQ) and the margins came at 39.0% (+1.3ppts YoY, -36.8ppts QoQ) in 4Q2023. For FY2023, operating profit was QR12.6mn vs QR11.2mn in 4Q2022.

- > For 4Q2023, EPS came at QR0.075 vs. QR0.007 in 4Q2022 while for FY2023, EPS was QR0.182 vs QR0.173 in FY2022.
- > As of 30th Jan 2024, the stock has decreased 6.5% YTD, broadly tracking the QSE index, which was down by 6.6% YTD.
- > The stock is currently trading at TTM P/E multiple of 21.2x, lower than its 3Y historical average of 38.3x.
- > The Board announced a DPS of QR0.05 for FY2023 which translates into a yield of 1.3%.

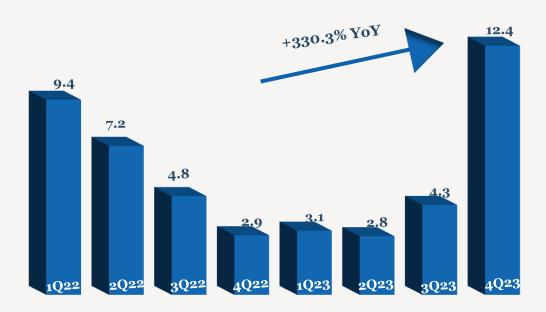
4Q/FY 2023 Earnings Performance

	4Q2023	4Q2022	ҮоҮ	3Q2023	QoQ	FY2023	FY2022	YoY
Brokerage and Commission Income	12.39	2.88	330.3%	4.34	185.6%	22.66	24.22	-6.5%
Gross Profit	11.78	1.92	512.8%	2.97	297.3%	18.66	15.19	22.8%
Gross Margin %	95.1%	66.8%		68.4%		82.4%	62.7%	
Other Income	-1.37	3.28	NM	4.87	NM	11.32	9.82	15.3%
Operating Profit	4.84	1.09	345.6%	3.29	47.1%	12.57	11.16	12.6%
Operating Margin %	39.0%	37.7%		75.8%		55.5%	46.1%	
Net Profit to Equity	4.24	0.40	952.8%	2.70	57.1%	10.30	9.82	4.9%
Net Margin %	34.3%	14.0%		62.3%		45.5%	40.6%	
EPS (QR)	0.075	0.007	952.8%	0.048	57.1%	0.182	0.173	4.9%

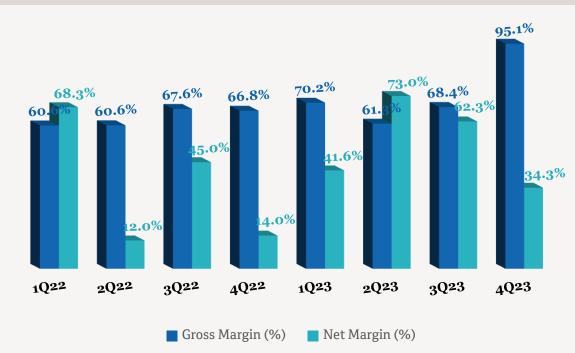
Note: Values are expressed in QR'mn unless explicitly stated



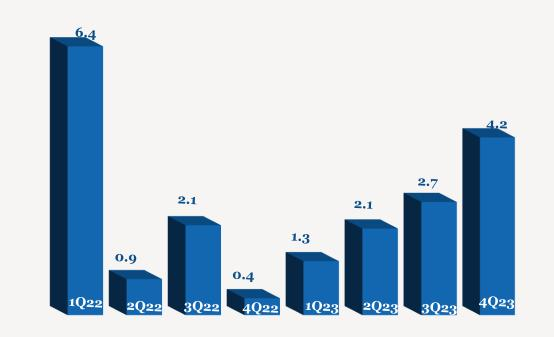
Quarterly Brokerage and Commission Income Trend (QRmn)

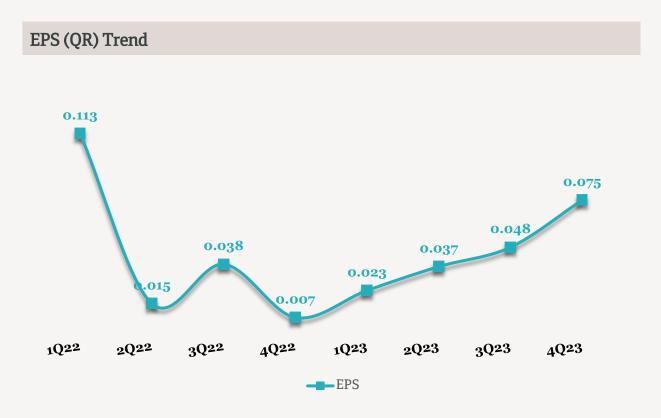


Quarterly Margin Trend



Quarterly Earnings Trend (QRmn)







Contacts

QNB Financial Services Co. W.L.L. Contact Center: (+974)4476 6666 <u>info@qnbfs.com.qa</u> Doha, Qatar

Saugata Sarkar, CFA, CAIA Head of Research saugata.sarkar@qnbfs.com.qa

Shahan Keushgerian Senior Research Analyst <u>shahan.keushgerian@qnbfs.com.qa</u>

Phibion Makuwerere, CFA Senior Research Analyst phibion.makuwerere@qnbfs.com.qa

Roy Thomas Senior Research Analyst roy.thomas@qnbfs.com.qa

Dana Saif Al Sowaidi Research Analyst <u>dana.alsowaidi@qnbfs.com.qa</u>

Disclaimer and Copyright Notice: This publication has been prepared by QNB Financial Services Co. W.L.L. ("QNBFS") a wholly-owned subsidiary of Qatar National Bank (Q.P.S.C.). QNBFS is regulated by the Qatar Central Bank. This publication expresses the views and opinions of QNBFS at a given time only. It is not an offer, promotion or recommendation to buy or sell securities or other investments, nor is it intended to constitute legal, tax, accounting, or financial advice. QNBFS accepts no liability whatsoever for any direct or indirect losses arising from use of this report. Any investment decision should depend on the individual circumstances of the investor and be based on specifically engaged investment advice. We therefore strongly advise potential investors to seek independent professional advice before making any investment decision. Although the information in this report has been obtained from sources that QNBFS believes to be reliable, we have not independently verified such information and it may not be accurate or complete. QNBFS does not make any representations or warranties as to the accuracy and completeness of the information it may contain, and declines any liability in that respect. For reports dealing with Technical Analysis, expressed opinions and/or recommendations may be different or contrary to the opinions/recommendations of QNBFS Fundamental Research as a result of depending solely on the historical technical data (price and volume). QNBFS reserves the right to amend the views and opinions expressed in this publication at any time. It may also express viewpoints or make investment decisions that differ significantly from, or even contradict, the views and opinions included in this report. This report may not be reproduced in whole or in part without permission from QNBFS.

COPYRIGHT: No part of this document may be reproduced without the explicit written permission of QNBFS.