



# Industries Qatar (IQCD)

- > Net profit decreased by 19.3% YoY to QR1,427mn (+18.4% QoQ) in 4Q2023 primarily due to a decrease in revenue (-32.7% YoY, -0.9% QoQ) and an increase in general and administrative expenses (+14.3% YoY, +23.5% QoQ). For FY2023, net profit declined by 46.5% YoY to QR4,720mn.
- > Revenue fell by 32.7% YoY to QR2,808mn (-0.9% QoQ) in 4Q2023 and 37.5% YoY for FY2023 to QR11,744mn.
- > Gross profit decreased by 46.9% YoY to QR650mn (-16.8% QoQ) while gross margin came in at 23.2% (-6.2ppts YoY; -4.4ppts QoQ) in 4Q2023. For FY2023, gross profit was down 58.7% to QR2,528mn.
- > Operating profit plunged 59.8% YoY (-30.6% QoQ) to QR406mn in 4Q2023 while the corresponding margin fell to 14.5% (-9.8ppts YoY, -6.2ppts QoQ). For FY2023, operating profit fell 68.2% YoY to QR1,708mn.
- > For 4Q2023, EPS came at QR0.24 vs. QR0.29 in 4Q2022 while for FY2023, EPS was QR0.78 vs QR1.46 in FY2022.

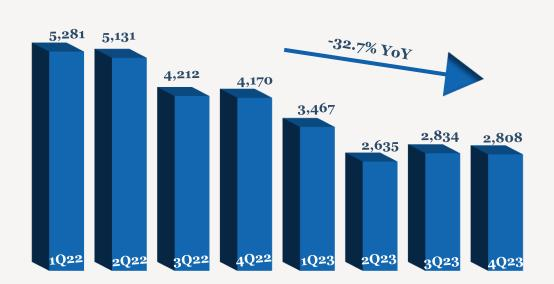
- > **As of 10th Feb 2024, the stock has decreased 10.8% YTD,** underperforming the QSE index, which was down by 8.0% YTD.
- > The stock is currently trading at a TTM P/E multiple of 15.0x, lower than its 3Y historical average of 15.4x. For now, we maintain our PT of QR 14.30/share and our Accumulate rating.
- > The Board announced a DPS of QR0.78 for 2023 which translates into a yield of 6.7%.

#### 4Q/FY 2023 Earnings Performance

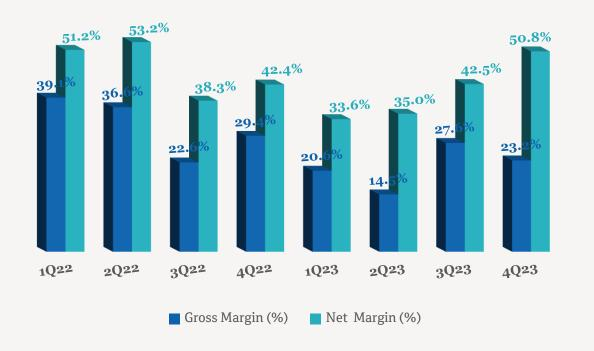
	4Q2023	4Q2022	YoY	3Q2023	QoQ	FY2023	FY2022	YoY
Revenue	2,808	4,170	-32.7%	2,834	-0.9%	11,744	18,794	-37.5%
Gross Profit	650	1,225	-46.9%	782	-16.8%	2,528	6,122	-58.7%
Gross Margin %	23.2%	29.4%		27.6%		21.5%	32.6%	
Operating Profit	406	1,010	-59.8%	585	-30.6%	1,708	5,374	-68.2%
Operating Margin %	14.5%	24.2%		20.7%		14.5%	28.6%	
Share of results of investments in associate & joint venture	658	1,028	-36.0%	252	161.3%	1,642	2,888	-43.2%
Net Profit to Equity	1,427	1,769	-19.3%	1,205	18.4%	4,720	8,815	-46.5%
Net Margin %	50.8%	42.4%		42.5%		40.2%	46.9%	
EPS (QR)	0.24	0.29	-19.3%	0.199	18.4%	0.78	1.46	-46.5%

Note: Values are expressed in QR'mn unless explicitly stated

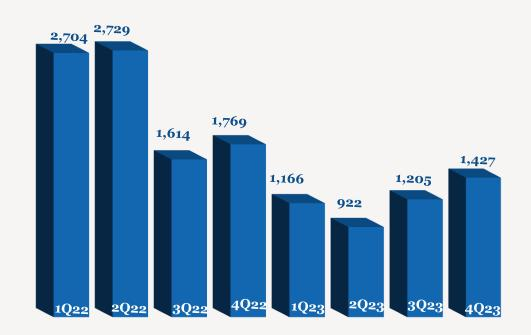
## Quarterly Sales Trend (QRmn)



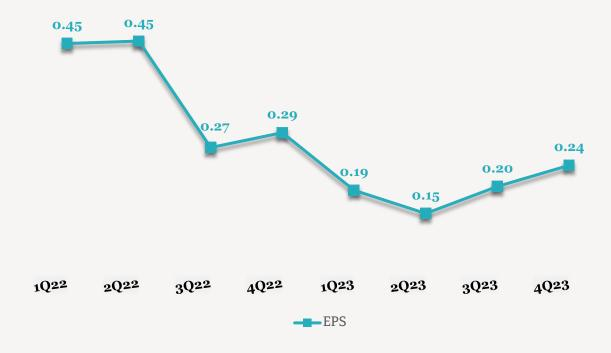
### **Quarterly Margin Trend**



### Quarterly Earnings Trend (QRmn)



### EPS (QR) Trend



# **Contacts**

QNB Financial Services Co. W.L.L. Contact Center: (+974)4476 6666 <u>info@qnbfs.com.qa</u> Doha, Qatar

Saugata Sarkar, CFA, CAIA Head of Research saugata.sarkar@qnbfs.com.qa

Shahan Keushgerian
Senior Research Analyst
<a href="mailto:shahan.keushgerian@qnbfs.com.qa">shahan.keushgerian@qnbfs.com.qa</a>

Phibion Makuwerere, CFA Senior Research Analyst phibion.makuwerere@qnbfs.com.qa

Roy Thomas Senior Research Analyst roy.thomas@qnbfs.com.qa

Dana Saif Al Sowaidi Research Analyst dana.alsowaidi@gnbfs.com.ga

Disclaimer and Copyright Notice: This publication has been prepared by QNB Financial Services Co. W.L.L. ("QNBFS") a wholly-owned subsidiary of Qatar National Bank (Q.P.S.C.). QNBFS is regulated by the Qatar Financial Markets Authority and the Qatar Exchange. Qatar National Bank (Q.P.S.C.) is regulated by the Qatar Central Bank. This publication expresses the views and opinions of QNBFS at a given time only. It is not an offer, promotion or recommendation to buy or sell securities or other investments, nor is it intended to constitute legal, tax, accounting, or financial advice. QNBFS accepts no liability whatsoever for any direct or indirect losses arising from use of this report. Any investment decision should depend on the individual circumstances of the investor and be based on specifically engaged investment advice. We therefore strongly advise potential investors to seek independent professional advice before making any investment decision. Although the information in this report has been obtained from sources that QNBFS believes to be reliable, we have not independently verified such information and it may not be accurate or complete. QNBFS does not make any representations or warranties as to the accuracy and completeness of the information it may contain, and declines any liability in that respect. For reports dealing with Technical Analysis, expressed opinions and/or recommendations may be different or contrary to the opinions/recommendations of QNBFS Fundamental Research as a result of depending solely on the historical technical data (price and volume). QNBFS reserves the right to amend the views and opinions expressed in this report. This report may not be reproduced in whole or in part without permission from QNBFS.