

Earnings Flash Note Mesaieed Petrochemical Holding 2Q 2024/6M 2024



## Mesaieed Petrochemical Holding Co. (MPHC)

- > Net profit decreased by 35.4% YoY to QR204mn (+5.3% QoQ) in 2Q2024 owing to a lower share of results from joint ventures. For 6M2024, net profit fell 31.9% to QR398mn.
- > The share of results from joint ventures fell by 42.2% YoY to QR168mn (+ 8.2% QoQ) in 2Q2024. For 6M2024, the share of results from joint ventures was down 39.3% to QR324mn.
- > For 2Q2024, EPS came at QR0.016 vs. QR0.025 in 2Q2023. For 6M2024, EPS came at QR0.032 vs. QR0.047 in 6M2023.
- > As of 12<sup>th</sup> August 2024, the stock has decreased 10.0% YTD, underperforming

the QSE index, which was down by 6.8% YTD.

> The stock is currently trading at TTM P/E multiple of 22.6x, higher than its 1Y historical average of 16.8x.

2Q/6M 2024 Earnings Performance								
	2Q2024	2Q2023	ΥοΥ	1Q2024	QoQ	6M2024	6M2023	YoY
Share of results from joint ventures	168	291	-42.2%	156	8.2%	324	533	-39.3%
Interest Income	39	30	32.6%	39	0.6%	79	58	34.8%
Net Profit to Equity	204	316	-35.4%	194	5.3%	398	585	-31.9%
EPS	0.016	0.025	-35.4%	0.015	5.3%	0.032	0.047	-31.9%
Investment in Joint Ventures	14,056	14,418	-2.5%	13,973	0.6%	14,056	14,418	-2.5%

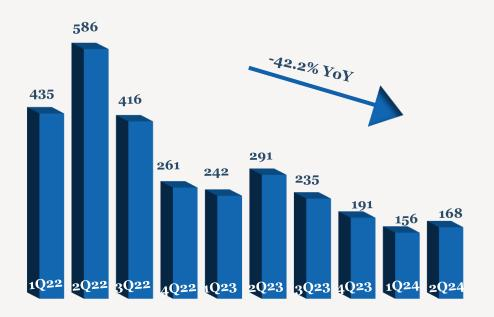
Note: Values are expressed in QR'mn unless explicitly stated

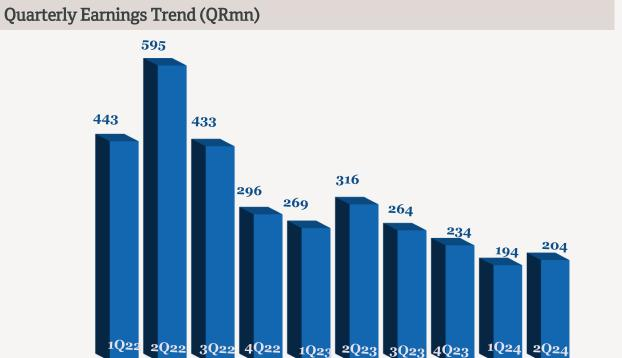


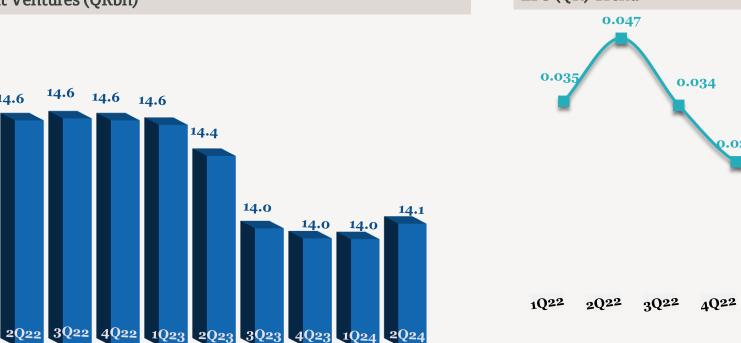
0.016

2Q24

## Quarterly Share of Results from Joint Ventures Trend (QRmn)







Investment in Joint Ventures (QRbn)

14.6

15.0

1Q22



EPS

2Q23

3Q23

4Q23

1Q24

1Q23



## Contacts

QNB Financial Services Co. W.L.L. Contact Center: (+974)4476 6666 <u>info@qnbfs.com.qa</u> Doha, Qatar

Saugata Sarkar, CFA, CAIA Head of Research saugata.sarkar@qnbfs.com.qa

Shahan Keushgerian Senior Research Analyst <u>shahan.keushgerian@qnbfs.com.qa</u>

Phibion Makuwerere, CFA Senior Research Analyst phibion.makuwerere@qnbfs.com.qa

Roy Thomas Senior Research Analyst roy.thomas@qnbfs.com.qa

Dana Saif Al Sowaidi Research Analyst <u>dana.alsowaidi@qnbfs.com.qa</u>

Disclaimer and Copyright Notice: This publication has been prepared by QNB Financial Services Co. W.L.L. ("QNBFS") a wholly-owned subsidiary of Qatar National Bank (Q.P.S.C.). QNBFS is regulated by the Qatar Central Bank. This publication expresses the views and opinions of QNBFS at a given time only. It is not an offer, promotion or recommendation to buy or sell securities or other investments, nor is it intended to constitute legal, tax, accounting, or financial advice. QNBFS accepts no liability whatsoever for any direct or indirect losses arising from use of this report. Any investment decision should depend on the individual circumstances of the investor and be based on specifically engaged investment advice. We therefore strongly advise potential investors to seek independent professional advice before making any investment decision. Although the information in this report has been obtained from sources that QNBFS believes to be reliable, we have not independently verified such information and it may not be accurate or complete. QNBFS does not make any representations or warranties as to the accuracy and completeness of the information it may contain, and declines any liability in that respect. For reports dealing with Technical Analysis, expressed opinions and/or recommendations may be different or contrary to the opinions/recommendations of QNBFS Fundamental Research as a result of depending solely on the historical technical data (price and volume). QNBFS reserves the right to amend the views and opinions expressed in this publication at any time. It may also express viewpoints or make investment decisions that differ significantly from, or even contradict, the views and opinions included in this report. This report may not be reproduced in whole or in part without permission from QNBFS.

COPYRIGHT: No part of this document may be reproduced without the explicit written permission of QNBFS.