

Earnings Flash Note QLM Life & Medical Insurance Co. 4Q 2023 / FY 2023



QLM Life & Medical Insurance Co. (QLMI)

- > Net profit decreased by 29.0% YoY to QR23mn in 4Q2023 (+265.5% QoQ) on account of lower insurance service result. For FY2023, net profit was up 4.2% YoY to QR76mn due to higher net investment income.
- > Insurance revenue fell by 3.2% YoY to QR311mn (+8.6% QoQ) in 4Q2023 while for FY2023, it declined by 7.3% YoY to QR1,124mn.
- > Total income decreased by 22.3% YoY to QR31mn (+186.0% QoQ). For FY2023, total Income increased by 6.3% YoY to QR97mn due to higher net investment income.
- > For 4Q2023, EPS came at QR0.07 vs QR0.09 in 4Q2022 while for FY2023, EPS was 0.22 vs 0.21 in FY2022.
- > As of 14th Feb 2024, the stock has decreased 12.2% YTD, underperforming the QSE index, which was down by 6.4% YTD.

- > The stock is currently trading at a TTM P/E multiple of 10.1x
- > The Board announced a DPS of QR0.125 for FY2023 which translates into a yield of 5.6%.

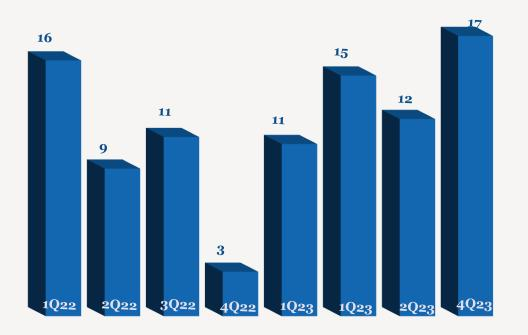
	4Q2023	4Q2022	YoY	3Q2023	QoQ	FY2023	FY2022	YoY
Insurance Revenue	311	321	-3.2%	286	8.6%	1,124	1,212	-7.3%
Insurance Service Result	14	36	61.9%	-1	NM	44	52	-15.5%
Net Investment Income	17	3	527.4%	12	42.0%	55	39	41.9%
Total Income	31	39	-22.3%	11	186.0%	97	91	6.3%
Net Profit to Equity	23	33	-29.0%	6	265.5%	76	73	4.2%
EPS (QR)	0.07	0.09	-29.0%	0.02	265.5%	0.22	0.21	4.2%

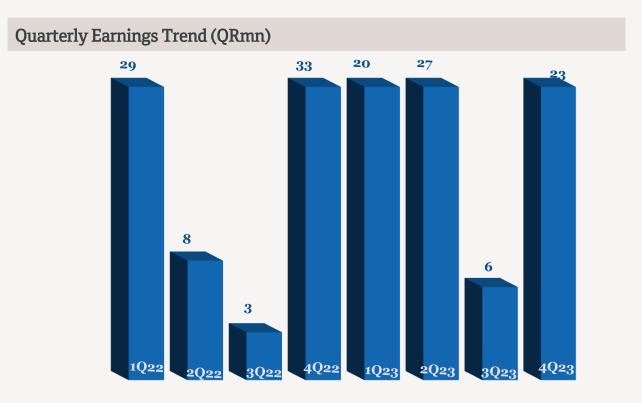
4Q/FY 2023 Earnings Performance

Note: Values are expressed in QR'mn unless explicitly stated

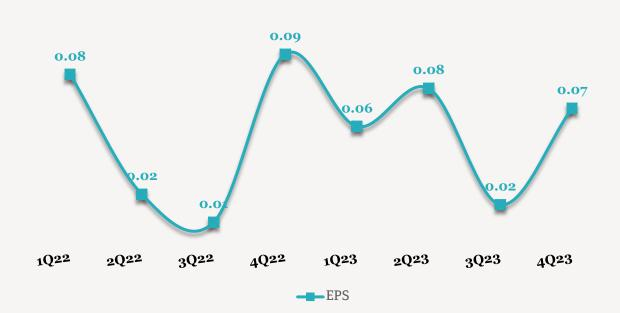


Net Investment Income (QRmn)





EPS (QR) Trend





Contacts

QNB Financial Services Co. W.L.L. Contact Center: (+974)4476 6666 <u>info@qnbfs.com.qa</u> Doha, Qatar

Saugata Sarkar, CFA, CAIA Head of Research saugata.sarkar@qnbfs.com.qa

Shahan Keushgerian Senior Research Analyst <u>shahan.keushgerian@qnbfs.com.qa</u>

Phibion Makuwerere, CFA Senior Research Analyst phibion.makuwerere@qnbfs.com.qa

Roy Thomas Senior Research Analyst roy.thomas@qnbfs.com.qa

Dana Saif Al Sowaidi Research Analyst <u>dana.alsowaidi@qnbfs.com.qa</u>

Disclaimer and Copyright Notice: This publication has been prepared by QNB Financial Services Co. W.L.L. ("QNBFS") a wholly-owned subsidiary of Qatar National Bank (Q.P.S.C.). QNBFS is regulated by the Qatar Central Bank. This publication expresses the views and opinions of QNBFS at a given time only. It is not an offer, promotion or recommendation to buy or sell securities or other investments, nor is it intended to constitute legal, tax, accounting, or financial advice. QNBFS accepts no liability whatsoever for any direct or indirect losses arising from use of this report. Any investment decision should depend on the individual circumstances of the investor and be based on specifically engaged investment advice. We therefore strongly advise potential investors to seek independent professional advice before making any investment decision. Although the information in this report has been obtained from sources that QNBFS believes to be reliable, we have not independently verified such information and it may not be accurate or complete. QNBFS does not make any representations or warranties as to the accuracy and completeness of the information it may contain, and declines any liability in that respect. For reports dealing with Technical Analysis, expressed opinions and/or recommendations may be different or contrary to the opinions/recommendations of QNBFS Fundamental Research as a result of depending solely on the historical technical data (price and volume). QNBFS reserves the right to amend the views and opinions expressed in this publication at any time. It may also express viewpoints or make investment decisions that differ significantly from, or even contradict, the views and opinions included in this report. This report may not be reproduced in whole or in part without permission from QNBFS.

COPYRIGHT: No part of this document may be reproduced without the explicit written permission of QNBFS.